

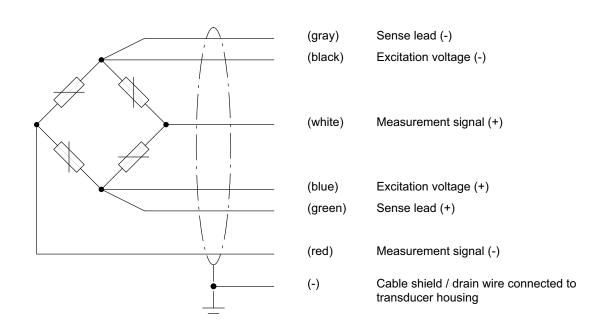
Z16A...

Rugged tension load cell

Special features

- Nominal (rated) loads: 7.5 t, 15 t
- Simple installation
- Rust-resistant materials, laser-welded, IP68, IP69K
- Accuracy class up to C3 (OIML R60 test report)
- Optimized for parallel connection by off-center load compensation
- Meets EMC requirements as per EN 45501
- Adapter for M36x3 internal thread available
- Six-wire configuration
- Explosion protection versions per ATEX and IECEx

Cable assignment (6-wire configuration)



With this cable assignment, the output voltage at the measuring amplifier is positive in the tensile direction when the transducer is loaded.

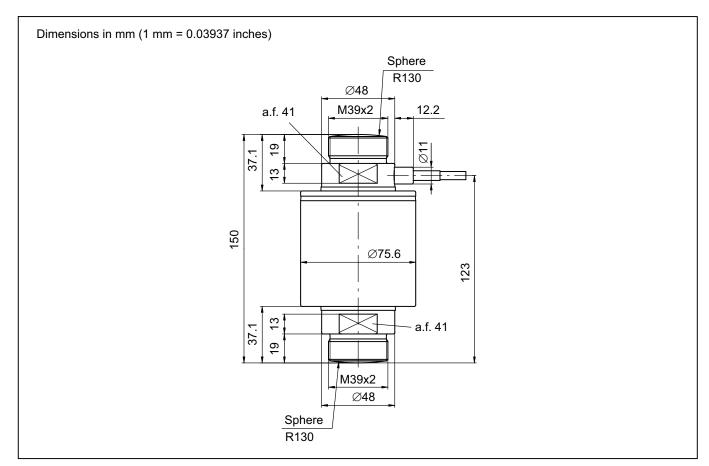


Specifications

Туре	Z16A				
Accuracy class per OIML R60 ¹⁾	D1		C3		
Number of load cell verification intervals	n _{LC}		1000		3000
Nominal (rated) load	E _{max}	t	7.5	15	15
Minimum load cell verification interval	V _{min}	% of E _{max}	0.0200		0.0100
Ratio of minimum verification interval	Y		5,000 10,000		10,000
General specifications				1	
Nominal (rated) sensitivity ²⁾	Cn	mV/V	2		
Sensitivity tolerance		%	±0.5		
Temperature coefficient of sensitivity ³⁾	TCS		±0.0250		±0.0080
Temperature coefficient of zero signal	TC ₀		±0.0285		±0.0140
Relative reversibility error ³⁾	d _{hy}	% of C _n /10 K	±0.0330		±0.0170
Linearity error ³⁾	d _{lin}		±0.0300		±0.0180
Load creep in 30 min.	d _{cr}	-	±0.0330		±0.0167
Input resistance (black-blue)	R _{LC}	0	700 ±20		
Output resistance ²⁾ (red-white)	R ₀	Ω	Ω 706 ±3.5 (Optio		40 m: 711 ±3.5)
Reference excitation voltage	U _{ref}		5		
Nominal (rated) range of the excitation voltage	BU	V	0.5 12		. 12
Insulation resistance at 100V _{DC}	R _{is}	GΩ	> 5		
Nominal (rated) ambient temperature range	B _T		-10 +40		
Operating temperature range	B _{tu}	°C	-30 +70		
Storage temperature range	B _{tl}		-50 +85		. +85
Limit load	EL		150		
Breaking load	Ed	% of E _{max} > 350		50	
Relative permissible oscillatory stress (oscillation width as per DIN 50100)	F _{srel}		70		
Nominal (rated) displacement at E _{max} , approx.	s _{nom}	mm	0.20		0.27
Weight without cable, approx.	G	kg		2.	3
Degree of protection per DIN EN 60529 (IEC 529	IP68 (test conditions: 100 hours under 1m water column); IP69 K (water at high pressure, steam cleaner) ⁴⁾				
Cable length, six-wire configuration	12 m				
Material					
Measuring body and housing	Stainless steel ⁵⁾				
Cable entry	Stainless steel ⁵⁾				
Seal	Viton [®]				
Cable sheath	Thermoplastic elastomer				

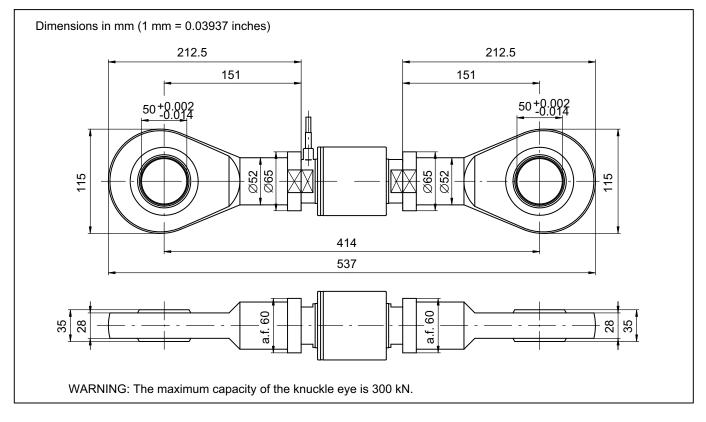
P_{LC} = 0.7
Sensitivity and output resistance are matched in such a way on each transducer that the measured value lies within the permissible error limits when they are connected in parallel.
The values for non-linearity (d_{iin}), relative reversibility error (d_{hy}) and temperature coefficient of sensitivity (*TC*_S) are recommended values. The sum of these values is within the cumulative error limits according to OIML R60.
Perced on DIN 40050. Part 9 specifications, for road vehicles

⁴⁾ Based on DIN 40050, Part 9 specifications, for road vehicles
⁵⁾ As per EN 10088-1



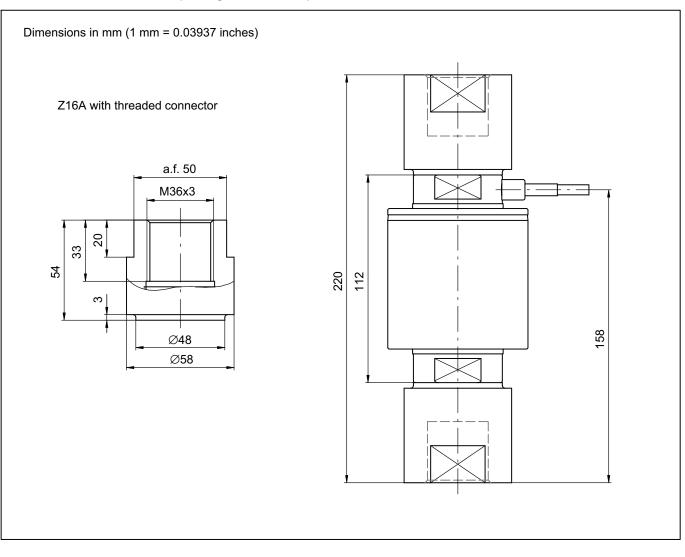
Dimensions and mounting parts for maximum capacities 7.5 t ... 20 t

Accessories, knuckle eyes (to be ordered separately): 1-U2A/10T/ZGOW, comprising 1 knuckle eye



3

Accessories, thread adapter (to be ordered separately): 1-Z16/ADAPTERM36x3, comprising 2 thread adapters



Options for Z16A

• Explosion protection per IECEx and ATEX

AI1/21IECEX+ATEX zone 1/21 intrinsically safe, II 2G Ex ia IIC T6/T4 Gb, II 2D Ex ia IIIC T125°C Db*AI2/21**IECEX+ATEX zone 2/21 not intrinsically safe, II 3G Ex ec IIC T6/T4 Gc, II 2D Ex tb IIIC T125°C Db*

- * with EU type examination certificate (BVS13ATEX E 10 X) and IECEx Certificate of Conformity (IECEx BVS 13.0109 X)
- ** Option AI2/21 IEC + ATEX zone 2/21 includes zone 2/22
- Overvoltage protection
- Cable length 20 m (E_{max} = 7.5 t ... 15 t) / Cable length 40 m (E_{max} = 7.5 t ... 15 t)
- 20 m cable with braided wire (E_{max} = 7.5 t ... 15 t)

Product numbers

Туре	Z16AD1	Z16AC3		
Accuracy class	D1 (OIML)	C3 (OIML)		
Nominal (rated) load	Order No.	Order No.		
7.5 t	1-Z16A3D1/7.5t			
15 t	1-Z16A3D1/15t	1-Z16A3C3/15t		

Z16A load cells, optional versions

Order No.											
K-Z16A3	<-Z16A3										
	Code	Option 1: Mechanical design									
	S	Standard									
		Code	e Option 2: Accuracy class								
		D1	D1 (OI	IML)							
		C3	C3 (OI	ML) [only with option 3 =			[only with option 3 = 15 t]				
			Code	Option	3: Nomi	3: Nominal (rated) load					
			7.5	7.5 t							
			15	15 t							
				Code	-		osion protection				
				N	No explosion protection						
				AI1/21							
				Al2/21							
					Code Option 5: Cable length						
						S12 12 m (Standard)					
					20 40						
					20R						
						Code Option 6: Overvoltage protection					
						N None					
						L	With overvoltage protection				
							Code Option 7: Other				
							N None				
K-Z16A3	-Z16A3 - S - T - T - T - T - T - N										

Not all codes can be combined with one another. Take note of the conditions in square brackets!

Subject to modifications.

All product descriptions are for general information only. They are not to be understood as a guarantee of quality or durability.

托驰 (上海) 工业传感器有限公司 上海市嘉定区华江路348号1号楼707室 Tel. 021-51069888 Fax. 021-51069009 www.yanatoo.ccom zhang@yanatoo.com

